





AVORIO
*Other sizes available:

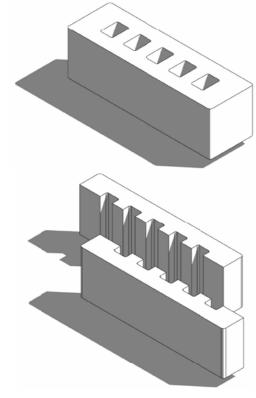
Traditional, RV, M65, WDF



BRUNELLO *Other sizes available:

Traditional, RV, M50, M65, WF, WDF


Michelmersh's Reflections collection includes seven doublefaced clay bricks, offering a sustainable solution for prefabrication systems and off-site manufacturing. Each brick unit creates two cut slips, utilising the equally beautiful, reflected face on the reverse side to ensure no product mass is wasted.



Ready to be cut down the middle, producing two slips from one brick, the large perforations provide a deep keyed surface for fixing to a variety of pre-fabrication facade systems.

	Dimensional tolerance	Dimensional range	Durability against freeze/thaw	Active soluble salts content	Gross dry density	Compressive strength (minimum)	Water absorption	Thermal conductivity	Dimensions (in mm)
REFLECTIONS COLLECTION	T2	R2	F2	S2	1700 kg/m³	40 N/mm²	Less than 10%	0.55 (50%) W/m.K 0.63 (90%) W/m.K	215 x 65 x 65







C H I A N T I

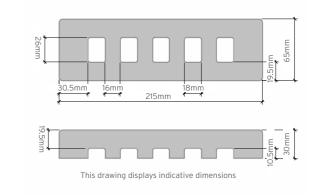
*Other sizes available: Traditional, RV, M65, WDF



L U C C A
*Other sizes available: Traditional, M65, WF, WDF

Floren.be is a highly reputable, innovative brand recognised by designers and housebuilders throughout Europe and the UK. Its commitment to sustainability extends to using production methods with a low environmental impact.


The Reflections collection with its rustic texture and rounded edge appearance is also available in a variety of sizes. This versatile product can be seen on commercial, residential and public buildings throughout the UK and Europe. Manufactured in Belgium and competitively priced, it is a versatile, sustainable option promoting modern methods of construction.



The 'reflections' range showcases rich and warm hues to match the surrounding architectural vernacular, whilst retaining a timeless appeal. The aged and rustic appearance of the brick is achieved by a particular process to ensure that every brick face is unique.

	Dimensional tolerance	Dimensional range	Durability against freeze/thaw	Active soluble salts content	Gross dry density		Water absorption	Thermal conductivity	Dimensions (in mm)
REFLECTIONS COLLECTION	T2	R2	F2	\$2	1700 kg/m ³	40 N/mm²	Less than 10%	0.55 (50%) W/m.K 0.63 (90%) W/m.K	215 x 65 x 65

reflections



PIERRA
*Other sizes available:

Traditional, RV, M65, WDF

FabSpeed™

For a simplified approach to specification for prefabrication, the Reflections collection of products can also be cut in half by Michelmersh's in-house expert team at FabSpeed.

The FabSpeed brand also produces a pro-clad facade system and complimentary pro-steel bolt up solutions for all your bespoke brickwork detailing needs. By coupling the Reflections collections with an arch or fenestration facade component from FabSpeed, the Michelmersh Group could make your off-site construction project simpler.

Make your brick building truly unique with Michelmersh.

 $\ast Other sizes available:$

 Traditional
 215x102x65 mm
 RV


 BNF
 240x115x71 mm
 WF

 M50
 190x90x50 mm
 WD

 M65
 190x90x65 mm

RV WF WDF


180x85x50 mm 210x100x50 mm 210x100x65 mm





POGGIO

*Other sizes available: Traditional, RV, M65, WDF, BMF




ROSSO

*Other sizes available:

Traditional, RV, M50, M65, WF, WDF

Michelmersh's 'Reflections' collection of double-faced clay bricks is the perfect choice for specifiers seeking a cost-effective, sustainable, versatile and elegant product range solution for any project.




Please note that whilst these products can be used as whole facing bricks their reduced depth means that they do not fit usual UK design and bonding conventions and will require specific engineering calculations for building and brickwork. As such this range is currently offered as an alternative solution to cutting full sized bricks whilst obtaining two faces from one unit.

	Dimensional tolerance	Dimensional range	Durability against freeze/thaw		Gross dry density	Compressive strength (minimum)	Water absorption	Thermal conductivity	Dimensions (in mm)
REFLECTIONS COLLECTION	T2	R2	F2	S2	1700 kg/m³	40 N/mm²	Less than 10%	0.55 (50%) W/m.K 0.63 (90%) W/m.K	215 x 65 x 65

ENHANCING

our built environment

FOR GENERATIONS TO COME



Michelmersh Brick Holdings PLC strives to be a well invested, long term, sustainable and environmentally responsible business. We aim to lead the way in producing some of Britain's premium clay products and enhancing our built environment by adding value to the architectural landscape for generations to come.

