





PERFECT DURABILITY PERFECT STRENGTH PERFECT PERFORMANCE

CAPITAL COLLECTION

# Capitalcollection

### Carlton™

#### CAPITAL COLLECTION

The Capital Collection comprises seven brick types, presenting a range of colours and textures that are meticulously designed to match 20th Century brickwork. Complementing architecture from the post-war era, to contemporary designs on new builds, the collection's versatility, durability and affordability helps you to choose the right brick, first time!

To order, please call the sales office on 01226 715 000 or 0844 931 0022

#### Technical brick data for Capital Collection range:


Dimensional tolerance	Dimensional range		Durability against freeze/thaw		Active soluble salts content		Gross dry density
T2	R1		F2		S2		1500 kg/m <sup>3</sup>
Compressive strength (minimum)		Water absorption		Thermal conductivity		Dimensions (in mm)	
40 N/mm²		Less than 10%		0.62 (50%) W/m.K 0.69 (90%) W/m.K		215 x 102.5 x 65 215 x 102.5 x 73*	

<sup>\*</sup>Available where indicated






### DURABLE, VERSATILE, AFFORDABLE




BRODSWORTH MIXTURE



BROWN BRINDLE







COTTESMORE GREY



HEATHER SANDFACED


Also available in 73 mm.



MOORLAND SANDFACED



MAPPLEWELL LIGHT







RIPLEY RUSTIC

Also available in 73 mm.





CAPITAL COLLECTION

Michelmersh Brick Holdings PLC Freshfield Lane, Danehill Haywards Heath Sussex RH17 7HH Tel: 0844 931 0022 Fax: 0844 931 0021 sales@mbhplc.co.uk www.mbhplc.co.uk